2010-2011 GMT Reports for District (or Undistricted) District 108IA1

Jan/Feb/Mar

Totals

20

0

-20

-40

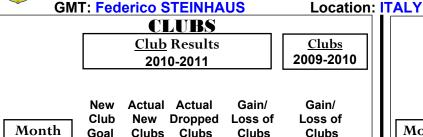
Jul/Aug/Sep

Current Year

-3

-18

109



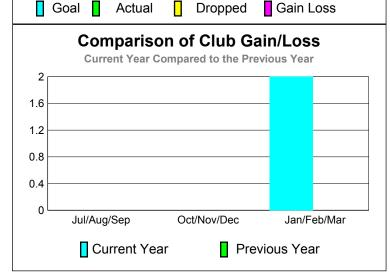
Month	Goal	Clubs	Clubs	Clubs	Clubs
Jul/Aug/Sep	0	0	0	0	0
Oct/Nov/Dec	0	0	0	0	0
Jan/Feb/Mar	0	2	0	2	0
Totals	0	2	0	2	0
Club Results 2010-2011					

Goal, New, Dropped, Gain/Loss 2 1.6 0.8 0.4


Oct/Nov/Dec

Jan/Feb/Mar

Jul/Aug/Sep



YTD Status Quo Clubs 2010-2011



MEMBERSHIP **Membership** Results <u>Membership</u> 2010-2011 2009-2010 Gain/ Net **Actual** Actual Gain/ Memb New Dropped Loss of Loss of Month Goal Memb **Memb Memb** Memb Jul/Aug/Sep -7 -3 -18 31 -38 Oct/Nov/Dec -27 3 -57 -40 17

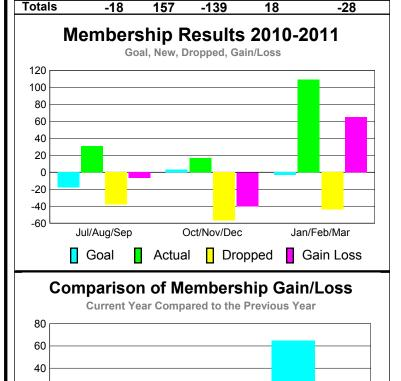
-44

GMT CA: 4

65

18

2



Gender Comparison 2010-2011

Oct/Nov/Dec

Jan/Feb/Mar

Previous Year

